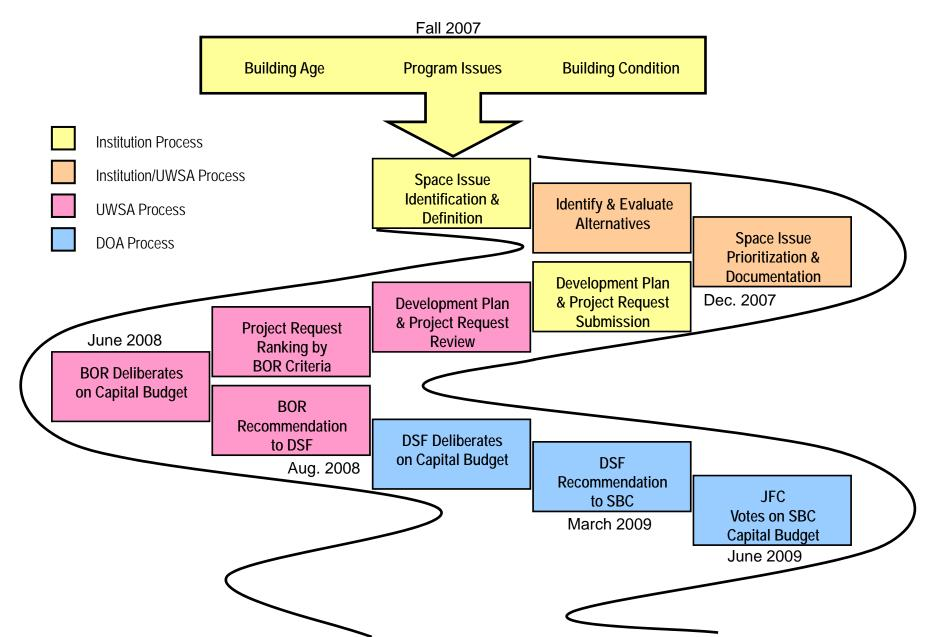
Capital Budget Process Timeline

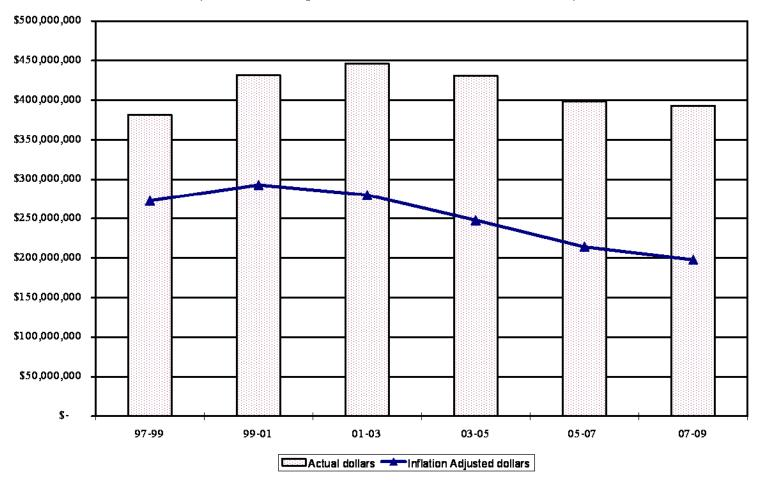
| You Are | 2007 | UW institutions submit requests to UW System | | | |
|---------|--|--|--|--|--|
| here | December | Administration as part of their six-year plans. | | | |
| | 2008 | Summary of requests presented to the Physical | | | |
| | February | Planning and Funding Committee | | | |
| | April-June Regent direction for budget content and funding | | | | |
| | August | Regent action on budget recommendations | | | |
| | September | Regent request submitted to Division of State Facilities | | | |
| | 2009 | DSF staff capital budget recommendations modified | | | |
| | March | and approved by the State Building Commission | | | |
| | May/June | Joint Finance Committee votes on SBC capital budget | | | |
| | June/July | Full Legislature votes on the capital & biennial budget | | | |
| | | | | | |

Planning & Enumeration Process



State Building Program - GFSB

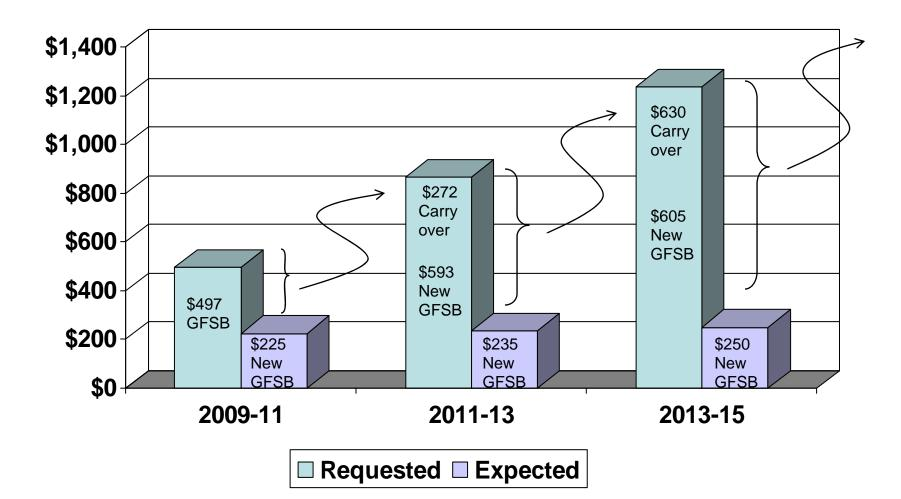
(Inflation adjusted dollars use ENR index)



Comparison of 2005-07; 2007-09; and 2009-11

| Approximate Figures | 2005-07 | 2007-09 | 2009-11 |
|--|---------|---------|--------------|
| | | | Hypothetical |
| University of Wisconsin System New General Fund Supported Borrowing | | | |
| for Major Projects | \$150.0 | \$218.0 | \$225.0 |
| All Other (non-UW) GFSB Major Projects | \$50.0 | \$50.0 | \$75.0 |
| Total New Statewide GFSB for All Agency Fund | \$200.0 | \$125.0 | \$200.0 |
| Total New state GFSB | \$400.0 | \$393.0 | \$500.0 |

GFSB Major Projects Requested Compared to Potential Funding



General Fund Supported Borrowing Major Project Requests by Institution

Eau Claire

New Education Building Haas Fine Arts Renovation & Addition Phillips Classroom Addition Green Bay New Academic Building **Cofrin Library Renovation** La Crosse Cowley Addition and Renovation Madison (2009-11) Park St. Office Lease Purchase Integrated Dairy New Medical Research Tower High Density Remote Shelving Facility (2011-15) 17 projects total Milwaukee Columbia St. Mary's purchase/build out New Regional Campuses (2011-17) Physics Bldg. Research Addition **GLRF** Aquatic Remodeling Physics South & Plaza Remodeling Oshkosh Clow Nursing Ed. Remodel **Clow Lecture Hall Remodel** Dempsey Hall Remodel Parkside New Academic Building

Platteville

Ottensman Hall and Karrmann Lib. Renovations **Boebel Hall Renovation** Williams Fieldhouse Phase II **Beef Center Renovation** Center for the Arts Music Facility Expansion Heating Plant Renewal TV & Radio Station **River Falls** New Health and Human Performance Facility Stevens Point New Science Building Student Services Center Trainer Natural Resources Renovation Stout Harvey Hall Renovation Home Economics Renovation Superior Athletic Field Upgrades **Barstow Hall Renovation** Whitewater Carlson Hall Remodeling Roseman Hall Renewal and Addition Heide Hall Renewal Extension Extension Building Replacement

2009-15 GFSB Major Project Requests by Institution (estimates)

| INST | 2009-2011 | | 2011-2013 | | 2013-2015 | | | INSTITUTION TOTALS | | | | |
|------------|-----------|-------|-----------|-------|-----------|-------|-------|--------------------|-------|---------|-------|-------|
| | GFSB | PRSB | Gifts | GFSB | PRSB | Gifts | GFSB | PRSB | Gifts | GFSB | PRSB | Gifts |
| Advance | | | | | | | | | | | | |
| LAX, OSH, | | | | | | | | | | | | |
| PKS, SUP | 69.1 | | | | | | | | | 69.1 | | |
| STO | 8.1 | | | | | | | | | 8.1 | | |
| MSN | | | | 22.5 | | | | | | 22.5 | | |
| MIL | 28.3 | 27.8 | | 28.3 | 27.8 | | | | | 56.6 | 55.6 | |
| Classrooms | 5.0 | | | 7.5 | | | 10.0 | | | 22.5 | | |
| Utilities | 25.0 | | | 25.0 | | | 25.0 | | | 75.0 | | |
| Total | 135.5 | 27.8 | | 50.8 | 27.8 | | 35.0 | | | 221.3 | 55.6 | |
| | | | | | | | | | | | | |
| COL | | | | | | | | | | | | |
| EAU | 44.7 | 4.0 | | 59.5 | 10.7 | | 28.2 | | | 132.4 | 14.7 | 0.0 |
| EXT | 16.0 | | | | | | | | - | 16.0 | 0.0 | 0.0 |
| GBY | 0.0 | 0.5 | | 30.9 | 12.0 | | 12.0 | 13.2 | | 42.9 | 25.7 | 0.0 |
| LAX | 0.0 | 25.0 | | 63.0 | 9.0 | | | | | 63.0 | 34.0 | 0.0 |
| MIL | | | | 81.9 | | 57.0 | 132.7 | | 55.6 | 214.6 | 0.0 | 112.6 |
| MSN | 150.2 | 64.8 | 98.4 | 183.5 | 44.0 | 48.8 | 302.2 | 12.0 | 208.6 | 635.9 | 120.8 | 355.8 |
| OSH | 0.0 | 13.1 | | 23.9 | 22.4 | | 16.1 | 18.7 | | 40.0 | 54.2 | 0.0 |
| PKS | | | 2.7 | 0.0 | 10.0 | | 25.0 | | | 25.0 | 10.0 | 2.7 |
| PLT | 42.0 | 15.2 | 4.7 | 12.1 | 14.9 | | | | | 54.1 | 30.1 | 4.7 |
| RVF | 45.6 | 7.2 | 5.3 | | | | | | | 45.6 | 7.2 | 5.3 |
| STP | | | | 50.0 | 21.7 | | 30.1 | 65.3 | 6.5 | 80.1 | 87.0 | 6.5 |
| STO | | | | 27.2 | 15.0 | | 16.0 | | | 43.2 | 15.0 | 0.0 |
| SUP | | | | 7.0 | 21.0 | | | | | 7.0 | 21.0 | 0.0 |
| WTW | 13.3 | 6.3 | | 3.1 | 8.4 | | 8.2 | 9.0 | | 24.6 | 23.7 | 0.0 |
| | | | | | | | | | | | | |
| TOTALS | 447.3 | 163.9 | 111.1 | 592.9 | 216.9 | 105.8 | 605.5 | 118.2 | 270.7 | 1,645.7 | 499.0 | 487.6 |